

L-Trim SOL XLE Select

LED Downlight | Selectable Wattage & CCT



Key Features

- Versatile LED downlight engineered for both new construction and retrofit projects.
- Selectable switch for wattage and CCT.
- Diffused lens helps to provide comfortable, uniform light distribution.
- · Suitable for use in outdoor wet locations.

Electrical .

- 120-277VAC input; 0-10V dimming standard.
- Power factor: >0.70 and THD <20%.
- Operating temperature: -30°C to 40°C (-22°F to 104°F).

Mounting

Mounts directly into ceiling with spring action clips (IC rated).

Construction

- Die-cast aluminum and polycarbonate housing offers a deep baffle configuration.
- · Includes integrated singular trim ring in a white matte finish.
- Includes pre-installed flex conduit lead.
- · Frosted plastic lens reduces glare.

Optics

- Industry-leading LEDs with selectable CCT via switch in the field: 2700K, 3500K, and 5000K CCT (minimum 90 CRI).
- 100° Beam Angle
- Lumen Maintenance: ≥ 60,000 hours (L70) ¹

Warranty

· Backed by US LED's Five-Year Warranty.

Project

Catalog Number

Product Performance Summary

Date

Lumen Output Up to 1,500 lumens Efficacy Up to 83 LPW CRI ≥ 90 CRI Selectable CCT: Available CCT 2700K, 3500K, & 5000K

Product Overview

Warranty

The L-Trim SOL XLE Select is an all-in-one LED downlight solution that delivers both value and performance for retrofits and new construction. It comes standard with selectable wattage and CCT allowing for in-the-field customization. The L-Trim SOL XLE Select is an ideal LED lighting solution for restaurants, retail, healthcare, educational facilities, and other commercial applications.

Product Applications

- Restaurants
 - Office Spaces
- Conference Rooms
- Hospitality Healthcare
- Retail Areas

Five-Year Warranty

- Hallways/Corridors
 - · General Commercial

Product Certifications

- ETL Listed
- Complies with UL1598 and CSA 22.2
- · Suitable for wet locations
- · Energy Star Certified
- · IC Rated for direct contact with insulation
- · RoHS compliant







Example: LTR4-6R-UNV-1-SCCT-WH

Ordering Information LTR4

Series 6" Round

Input Voltage UNV 120-277V 1

Variant Standard SCCT

Selectable CCT Selectable CCT: 2700K, 3500K,

& 5000K

White

Trim Color

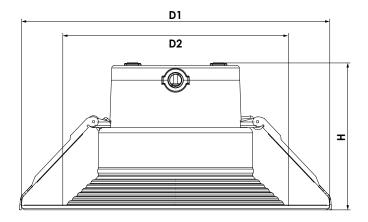
US LED product 'Lifetimes' refer only to the LED light engine, not the power source, and are based on the Illuminating Engineering Society's TM21 Projected Lumen Maintenance methodology at a 25° C / 77° F ambient temperature. The lifetimes are solely meant to be a guide for expected LED degradation and not a warranty or predictive of their actual life, which can be affected by ambient temperatures and other factors

L-Trim SOL XLE Select

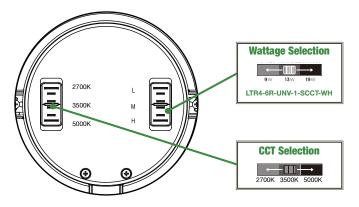
LED Downlight | Selectable Wattage & CCT



Dimensions



	Cut-Out				
Diameter Size	D1	D2	Н	Min.	Max.
6" Round	8 7/16"	5 7/8"	4 ⁷ / ₁₆ "	Ø 6 1/8"	Ø 7 3∕16"

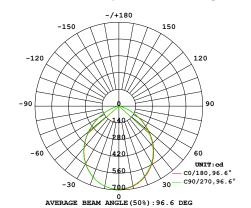


Performance Data

Luminaire Photometric Data

Model Number	LTR4-6R-UNV1-SCCT-WH
Issue Date	04/02/2020
IESNA	LM-63-2002
Lamp	LED
Total Input Watts	18.7
Total Lumens	1,568.5
Efficacy	83.8 LPW

Luminous Intensity Distribution Diagram



Model	Diameter Size	System Level Power	Delivered Lumens	Efficacy	Adjustable CCT	L70 Calculate Life
LTR4-6R-UNV-1-SCCT-WH	6" Round	9.0W	750	83 LPW	2700K/3500K/5000K	≥ 60,000 Hours
LTR4-6R-UNV-1-SCCT-WH	6" Round	13.0W	1050	81 LPW	2700K/3500K/5000K	≥ 60,000 Hours
LTR4-6R-UNV-1-SCCT-WH	6" Round	19.0W	1,500	79 LPW	2700K/3500K/5000K	≥ 60,000 Hours